



### **DISCLAIMER**

The information contained herein has been prepared by Barwa Real Estate Company Q.P.S.C.("Barwa") relying on information obtained from sources believed to be reliable but Barwa does not guarantee the accuracy or completeness of such information.

Except for statements of historical facts, information herein may contain projections or other forward-looking statements regarding future events or future financial performance of Barwa. These forward-looking statements are not guarantees or promises of future performance. The inclusion of such forward-looking statements shall not be regarded as a representation by Barwa, its management or any other person that the objectives or plans of Barwa will be achieved. Actual results and future events could differ materially from those anticipated in such forward-looking statements. Any forward-looking statement speaks only as of the date on which it is made. Risks and uncertainties arise from time to-time, and it is impossible to predict these events or how they may affect Barwa or cause its actual results, performance or achievements to differ materially from any projections of future performance or results expressed or implied by such forward-looking statements. Barwa undertakes no obligation to update or revise any forward-looking statement contained herein, whether as a result of new information, future events or otherwise.

Figures are being rounded, and that rounding differences may appear throughout the presentation.

# **DISCUSSION SUMMARY**

Barwa At A Glance

**Investment Rationale** 

**Qatar Economy** 

**Financial Track Record** 

Annexure





### **BARWA AT A GLANCE**


We are one of the leading real estate developers headquartered in Doha, Qatar. We develop and manage properties that reflect the changing needs of the people living, working and visiting the country.

**Our Vision:** To be a reliable Real Estate company, recognized for its strong values, excellence and sustainable returns to its stakeholders.

**Our Mission:** To create better places in an efficient manner for people to live, work and enjoy.

#### Our Values:

- Entrepreneurship
- Commitment
- Reliability
- Teamwork
- Integrity





#### **MAJOR CONTRIBUTOR TO QATAR'S DEVELOPMENT**

3.6 mn sq. m. built-up area under operations

Leadership in affordable housing

Completed residential units and more than 37, 7,289900 labour rooms

~ 82% Op. Revenue<sup>2</sup> is recurring rentals

Balanced product mix resulting in stable rental yield

Positive Cash Profits<sup>1</sup> since 2014

Land Bank of 5.4 mn sq. m. in Qatar, 80% owned

Net Debt: Equity of 46%

QAR 4.6 bn dividend distributed in last 5 years

<sup>1</sup>Cash profits = PAT + Depreciation + Impairments - Share of associates - FV on Invst Properties - FV of an asset - Misc Income - Property Sales 2 Op. Revenue and operating Profit is excluding profit from Property sales 2018: QAR 373mn, 2019: QAR 3.3mn, 2020: QR 8.6mn







### **Investing In Barwa**

### 1 PRESENCE ACROSS REAL ESTATE ECOSYSTEM



- Affordable housing solution for families
   & blue-collared workers
- Commercial Properties including offices, shops & warehouses to support industrial development of Qatar

# BALANCED PORTFOLIO MIX OF OPERATIONAL ASSETS



- 7,289 residential units; more than 37,900 labour rooms
- 330,000 sq. m. of retail & offices
- 445,000 sq. m. of workshops & warehouses
- 701 hotel keys

### 3 INHERENT STRENGTH BUILT OVER



- 3.6 mn sq. m. built-up area under operations
- Land bank 5.5 mn sq. m. (Qatar 5.4 mn sq. m.; 80% owned)
- · Strong brand recognition

### MOVING UP THE VALUE CHAIN

- Moving towards mid to high-mid residential segment in newly developed Lusail city
- Barwa selects its product offering in alignment with tangible market demand
- Developing according to the needs of the real estate market and in partnership with the government, through the projects offered by the Ashghal and MME.

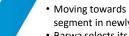
### STRONG BALANCE SHEET

- Net Debt : Equity is 53%
- Recurring Cash flows
- Distributed QAR 4.2 bn as dividend (2016-2020)

## RECURRING REVENUES AND PROFITS

- Rental Revenue comprises ~86% of total operating revenue
- 98% of operating profits from net rental





**Proxy to** 

**Qatar's Real** 

**Estate Market** 



### **BARWA REAL ESTATE- PORTFOLIO OVERVIEW**











#### RESIDENTIAL

7,289 residential units & Villas

#### COMMERCIAL

- More than 330,000 sq. m. retail (shopping & restaurant) and commercial space
- 701 hotel keys
- 3,267 sq. m. operating property in the UK

#### INDUSTRIAL

 445,000 sq. m. warehouses & workshops

#### LABOUR ACCOM.

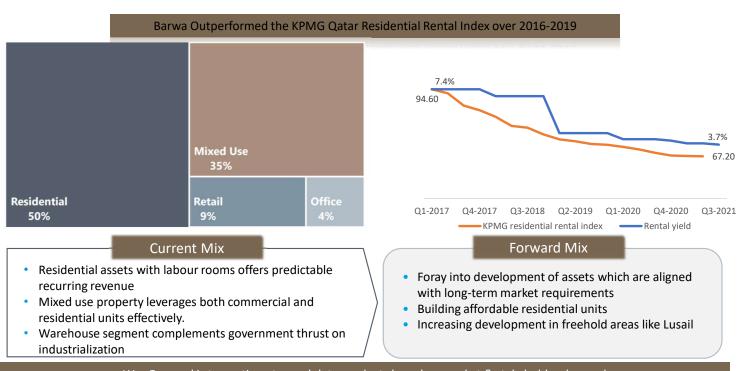
• More then 37,900 labour rooms

#### **LAND BANK**

- 5.4 million sq. m. domestic land
- Around 80,000 sq. m. international land



### **BALANCED PORTFOLIO OF ASSETS**



Way Forward is to continue to modulate products based on market & stakeholder demand

\*Yield= Revenue/ Investment Properties (Operating Assets + Properties under development + Land bank) = at FV #Reduction in yield for FY19 is on account of significant increase in value of investment properties, majorly attributable to increase in value of land banks.



# <u>Inherent Strength built over time resulted in</u> strong Brand Preference...

#### **Timeliness**

- Proven developer and operator of a range of assets with timely delivery
- Barwa was able to conclude the construction of Madinat Al Mawater phase 1 & phase 2 projects and Barwa Village Extension projects two months ahead of schedule

#### Quality

- Quality control is paramount despite tight cost measures
- Routine quality checks at various stages of project life cycle
- Barwa ensures high quality of projects despite our keenness in controlling costs
- Barwa continues to pursue high quality of construction in the future projects

### **Cost efficiency**

- Private sector mindset- cost optimization, efficiency are the key focus areas
- Barwa strives to ensure that all projects are completed at competitive construction costs without compromising on the quality.

#### **Local Expertise**

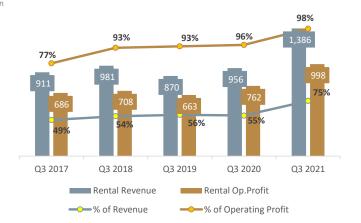
- Understanding of local preferences and effectively built/enhanced private sector capabilities
- Customised delivery model to support government vision, a preferred partner for government initiatives



# SIGNIFICANT RECURRING REVENUES & OPERATING PROFIT

#### RECURRING INCOME PROVIDES BETTER CASH FLOW VISIBILITY

QAR mn



~75% of Total Revenues are from rentals

~98%
Operating Profit from net rentals

Increase in Rental

- ☐ 3.6 million sq. m. BUA# under operation
- ☐ Rental assets spread across residential, commercial and retail verticals
- Operating margin on recurring revenue remains stable at 63% despite challenging macro scenario
- ☐ Consistent high occupancy in residential

# Built-Up Area

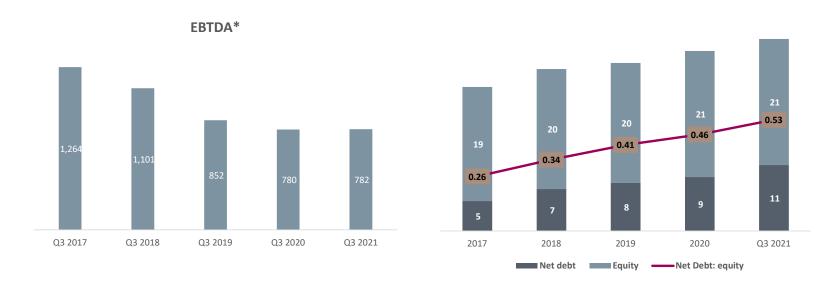


# PRUDENT GEARING, SUFFICIENT ROOM FOR LEVERAGED GROWTH

### Balance Sheet Strength provides an Opportunity for Leveraged Growth

\*Recurring cash profits have been generated consistently, providing sufficient liquidity

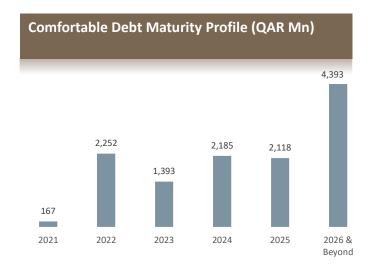
Timely sale of properties have adequately supported liquidity



<sup>\*</sup>EBTDA = Earnings before Tax, depreciation and amortization.



# COMFORTABLE LIQUIDITY POSITION, FOR PRUDENT CAPITAL ALLOCATION



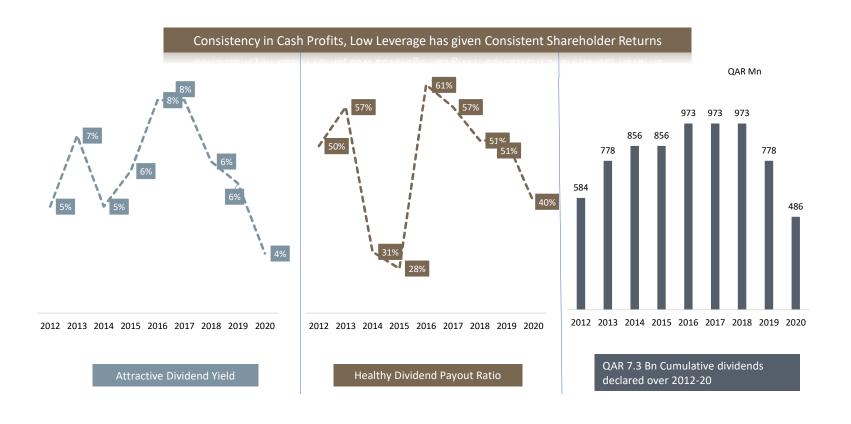
QAR Million	Sep-2021
Debt	12,509
Cash	1,450
Net Debt	11,059
Total Equity	20,699
Total Assets	35,982

Liquidity – QAR 1,993 mn (Sep 2021)						
QAR 599 mn	QAR 760 mn	QAR 634 mn				
3 Vinesana anno	G Numerous Ameri					
Cash Equivalents	Trading Properties	Investments				

Key Ratio	Sep-21
	0.50
Net Debt/ Equity	0.53
Net Debt/ Assets	0.31
Liquidity	1,993

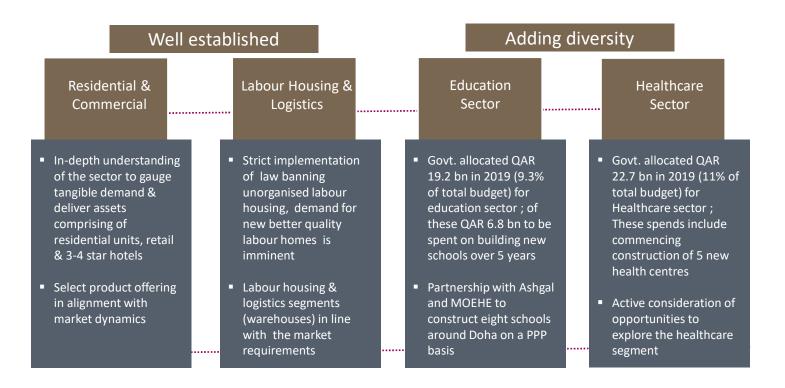


### **OPTIMISING SHAREHOLDER VALUE**





### **ENHANCING ASSET PORTFOLIO**





#### PREMIUMISATION TO DRIVE SUSTAINED GROWTH & BETTER PROFITABILITY

#### FREE HOLD ZONES EXPANSION



- 2019 (10 Zones) District West Bay (Legtaifiya) The Pearl- Qatar Al Khor Resort Rawdat Al Jahaniyah Al Qassar Al Dafna Onaiza Lusail Al Khraij Jabal Theyleeb
- In 2004, Qatar ratified Law 17 allowing expats to purchase property in Freehold areas, which gives buyer the title to land as well as structure
- By March 2019, the number of free hold zones increased from 3 to 10

Till date there has been limited impact due to market conditions, The implementation of the 2-tier permanent residency system in Q3-2020 is expected to:

- ✓ Create more incentives for investors and owner occupiers to purchase real estate in Qatar
- ✓ Facilitate a more mature investment market, which will evolve over time
- ✓ Increase in the choice of product and price range available

**HOW IT BENEFITS BARWA?** 



- ☐ Building more residential units like Lusail Dara A which have mid to high mid residential units built to sale (BTS) model for the developed units
- Outright sale of the land bank to investors

Source: DTZ Research

**QATAR ECONOMY** 





### **QATAR ECONOMY – AN OVERVIEW**

#### QATAR ECONOMY IS EXPECTED TO CONTINUE THE GROWTH MOMENTUM

#### **AT A GLANCE**

- Population 2.50 million as of June 2021 (Source: Planning & Statistics Authority)
- GDP (2021) USD 166 billion (IMF estimate, April 2021)
- GDP/Capita USD 97,262 (purchasing power parity, IMF)
- Ease of Doing Business ranking 77

# POISED FOR OVERALL GROWTH

- Qatar's natural gas resources are the country's main economic engine and contains approx. 14% of all known naturalgas reserves
- In recent years, Qatar has witnessed higher contribution of non Oil & Gas sectors like real estate, infrastructure, manufacturing & financial services as a part of GDP
- IMF projects 2.33% CAGR growth in Qatar's GDP from 2021-2026
- Population is expected to reach 2.84 million by 2026 as per IMF

#### **DEMAND DRIVERS**

- Permanent Residency for expats by purchasing USD 200,000 worth real estate
- FIFA 2022 is expected to provide boost to the economy in short to medium term
- National Vision 2030 lays the foundation to create an impetus for long-term allround development



### **QATAR REAL ESTATE – AN OVERVIEW**

#### **Residential Sector**

- Recent law amendment of expanding freehold ownership in residential sector and subsequent introduction of the 2-tier residency system to provide further incentive to foreign owners to have outright owner
- Currently facing lower demand on account of rising supply in the market

#### **Retail Sector**

- · Currently witnessing a constant influx of both small and large malls in the country
- Amid competition from newly opened super regional malls, oversupply has led to reduced rentals in the sector

#### **Commercial Sector**

- Witnessing a significant expansion of Grade A commercial office space
- Addition of new office space is expected for Qatar in the next decade, most notably in Lusail's Marina District and Energy City, West Bay, and Msheireb

#### **Healthcare Sector**

- Major projects to improve Qatar healthcare services are underway
- Major expansion projects Hamad Medical Corporation (HMC) facilities, primary healthcare centres, emergency hospital and the establishment of new health centres over a period of five years

#### **Education Sector**

- Spending on education sector is on the Government's strategic agenda with a total outlay of QAR 19.2 billion in the budget 2019, 9.3% of the total expenditure
- Major educational projects underway in the field of engineering, medicine, law, and pharmacology of Qatar University. The fund also includes QAR 6.8 billion for launch of new schools over the next five years
- Government is considering PPP model to build schools & is floating tenders for the same

(Source: Ministry of Finance, Qatar)



Particulars	Apartment (3 BHK) : Rent/Month (USD)	Buy Apartment Price/ Square Meter (USD)	Price to Rent Ratio	Gross Rental Yield	Mortgage Interest Rate
Doha	2,997	4,537	13.1	7.7%	4.8%
Dubai	3,112	3,520	10.8	9.3%	4.4%
Kuwait City	1,879	6,266	30.5	3.3%	5.6%
Riyadh	790	1,322	13.7	7.3%	4.2%
Muscat	1,220	2,739	18.9	5.3%	4.9%
Manama	1,708	2,913	14.4	7.0%	6.5%

(Source: Numbeo)



### **DEMAND DRIVERS**

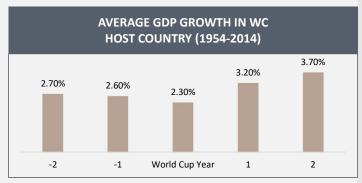


FIFA 2022

Qatar's successful bid for the World Cup has had a multi-fold positive impact on Qatar's Economy by acting as a catalyst to accelerate various projects envisaged by the government in area of:

- Infrastructure and utilities segments
- Real Estate
- Tourism
- Hospitality Sector

The "Host" Effect of World Cup



Source: IMF, Credit Suisse estimates



#### **Qatar National Vision 2030**

### 4 PILLARS OF DEVELOPMENT



**Human Development:** Development of all its people to enable them to sustain a prosperous society



**Social Development:** Development of a just and caring society based on high moral standards, and capable of playing a significant role in global partnerships for development



**Economic Development:** Development of a competitive and diversified economy capable of meeting the needs of, and securing a high standard of living for, all its people both for the present and for the future



**Environmental Development:** Management of the environment such that there is harmony between economic growth, social development and environmental protection



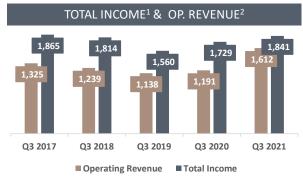


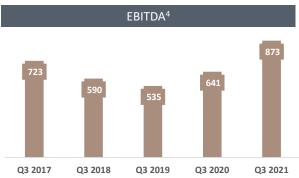


#### **FINANCIAL OVERVIEW**

(for the nine months ended 30 September)

In QAR Million







- 1). Total Income= Op. Revenue+Finance Lease Inc + Property sales + FV gain/loss on Invst Properties + Gain/loss on FV of an asset + Misc. Income
- 2) Operating Revenue = Rental income + Income from consultancy and other services
- 3) Operating Profit = Operating Revenue Operating Expenses
- 4) EBITDA= Operating profit G&A Costs



### **Q3 2021 KEY HIGHLIGHTS**

86% op. revenue is from rentals

Operating Revenue QAR 1,612 mn

Operating Profit QAR 1,020 mn

Operating Margin 63%

98% of Operating Profits from net rental

Net Debt at QAR 11.06

Liquidity – QAR 1.9 bn

Leasing continued in all phases of Mukaynis

Compound

Distributed a 12.5% cash dividend for 2020, achieving a 3.7% dividend yield

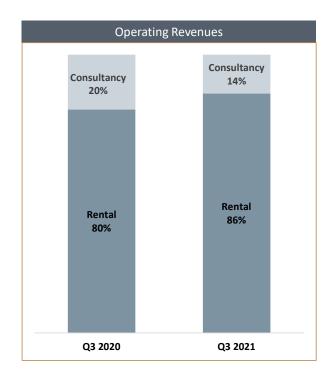


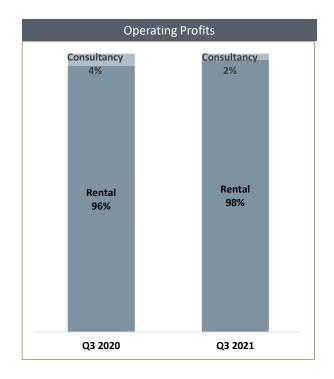
# **Q3 2021 vs Q3 2020 KEY HIGHLIGHTS**

Key financial indicators	Q3 2021	Q3 2020	% Change
Operating Revenue	1,612	1,191	35%
Operating Profits	1,020	797	28%
Operating Profits Margin	63%	67%	-5%
EBITDA	989	1,006	-2%
Depreciation & Amortization	(33)	(44)	-26%
EBIT	956	962	-1%
Finance Cost (Net)	(207)	(226)	-8%
PBT	749	736	2%
PAT	742	727	2%
PAT attributable to Equity holders of the Parent	736	724	2%



# **Q3 2021 vs Q3 2020 KEY HIGHLIGHTS**

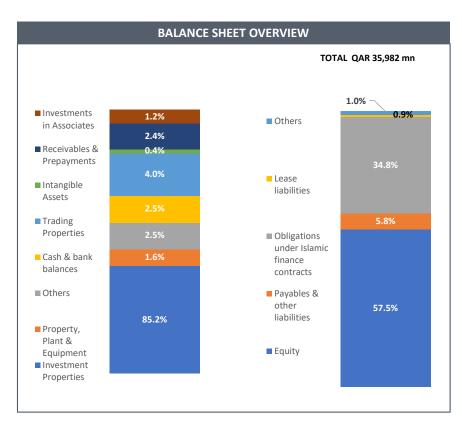






# **BALANCE SHEET & CASH FLOW OVERVIEW**

As at 30 September 2021







### **ONGOING PROJECTS**

PROJECT NAME	ТІМІ	ELINE		20	17			20	18			20	19			20	20			20	21			20	22	
	Start	Finish	Q1	Q2	Q3	Q4																				
Mukaynis Compound	Dec-17	Nov-21																				•				
1.1 Zone 3 & additional works	Dec-17	Nov-21																								
2. Madinat Al Mawater Phase 3	Aug-19	Dec-21																					)			
3. Schools Package 1 (PPP)	Sep-20	Jun-22															(									
4. Barahat Al janoub	Aug-20	Apr-22																								
5. Madinatna	Aug-20	Apr-22																								



# **UPCOMING PROJECT OPPORTUNITIES**

Barwa Real Estate Group is conducting feasibility studies and design enhancements for several land banks in order to ensure their best use and derive attractive returns, including:
☐ Furjan Wadi Lusail
☐ Medical City
☐ Al Khor Community
☐ Energy City
☐ Barwa City Phase 3
☐ Manateq Extension (Umm Shahrain Extension)
Barwa Real Estate Group is also evaluating and participating in several tenders offered by Public Works Authority (PWA) for Public Private Partnership (PPP), including:
☐ Car Park – Doha & West Bay
☐ Schools Development program, Package 2
☐ Schools Development program, Package 3
☐ Schools Development program, Package 4
☐ Public Health Care centers
☐ Hamad Medical Corporation Administration building



### PROJECT UNDER CONSTRUCTION

Barwa Real Estate Group has recently signed agreements and commenced construction on 2 new projects in Al Wakra in line with the Group's initiative to achieve Qatar's National Vision 2030 to improve the living conditions of all groups in society. These are the Barahat Al Janoub (labor accommodation) project, for around 67,000 workers, and the Madinatna (integrated families housing) project, which has more than 6,700 apartments.

The Group has also commenced construction on the Qatar Schools PPP Development program – Package 1, which comprises of 8 schools in different locations around Qatar. This Public Private Partnership endeavor is the first of its kind in the State of Qatar and an investment opportunity which brings sustainable long term returns for the Group and its shareholders.

The list of Projects currently under Construction is as follows:

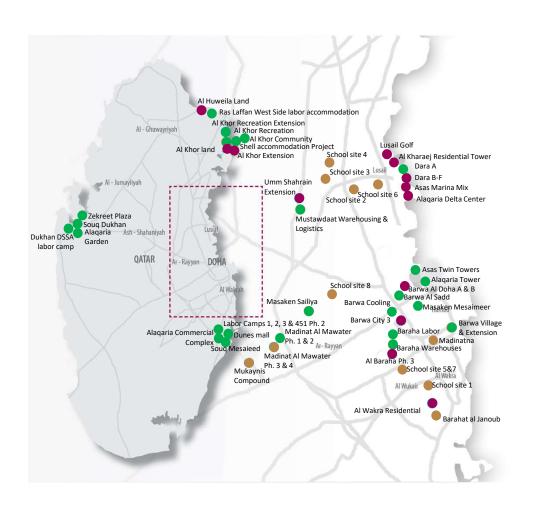
- ☐ Madinat Al Mawater Phase 3
- ☐ Mukaynis Compound Affordable Housing
- ☐ Qatar Schools PPP Development program Package 1
- ☐ Barahat Al Janoub (labour accommodation)
- ☐ Madinatna (families housing)

# **ANNEXURE**



# BARWA

### **GEOGRAPHICAL DISTRIBUTION OF PROJECTS**



#### **In-Progress**

- Mukaynis Compound
- Madinat Al Mawater Phase 3 & 4
- Qatar Schools Package I (Schools 1 to 8)
- Madinatna
- Barahat Al Janoub

#### **LAND BANK**

- Al Wakra Residential
- Barwa Al Doha-A & B
- Dara B-F
- Lusail Golf
- Umm Shahrain Extension
- Barwa City 3
- Barwa Al Baraha Ph 3
- Assas Marina Mix
- Al Kharaej Residential Tower
- Alaqaria Delta Center
- Al Khor land
- Al Khor Extension
- Al Huwaila land

#### **OPERATIONAL**



# **RESIDENTIAL PORTFOLIO**

Name of Project	Residential (Units)	Nature of Project
Al Khor Community	3,171	Residential
Labor Camp 3*	982	Labor accommodation
Ras Laffan Accommodation-West Side*	688	Labor accommodation
Labor Camp 2*	662	Labor accommodation
Porta cabins 451 Phase 2*	493	Labor accommodation
Labor Camp 1*	329	Labor accommodation
Asas Towers	320	Residential
Dukhan DSSA Labor Camp*	250	Labor accommodation
Alaqaria Garden - Dukhan	48	Residential

<sup>\*</sup> Labour Rooms



# MIXED USE PORTFOLIO (1/2)

Name of Project	Nature of Project	Residential/Labour (Units)	Retail ('000 sq. m.)	Office ('000 sq. m.)	Hotel (Keys)	Warehouse ('000 sq. m.)
Baraha Warehouses and Workshop	Industrial	-	-	-	-	184.8
Barwa Al Sadd	Mix Use	261	4.2	41.8	232	-
Barwa Village	Mix Use	457	106.2	-	-	-
Masaken Meaismeer	Mix Use	992	2.0	F	F	F
Masaken Al Sailiya	Mix Use	992	2.2	-	-	-
Barwa Al Baraha*	Mix Use	8,576	3.3	-	-	-
Al Khor Shell	Mix Use	350	1.4	-	-	-
Madinat Al Mawater (Phase 1)	Mix Use	176	40.4	F	F	F
Madinat Al Mawater (Phase 2)	Mix Use	176	40.4	F	F	1.5
Manateq Um Shahrain Warehouses*	Mix Use	72	1.7	0.5	·	259.5

<sup>\*</sup> Labour Rooms



# MIXED USE PORTFOLIO (2/2)

Name of Project	Nature of Project	Residential (Units)	Retail ('000 sq. m.)	Office ('000 sq. m.)
Barwa Village Expansion	Mix Use	177	10.7	-
(Mukaynis Compound) * Salwa Affordable Housing Development	Mix Use	25,360	13.3	5.4
Souq Mesaieed	Mix Use	138	12.3	7.1
Old Salata Building	Mix Use	-	0.9	11.6
Dukhan Commercial Complex	Mix Use	31	1.7	0.2
Souq Dukhan	Mix Use	-	3.7	1.0
Mesaeed Commercial Center	Mix Use	-	7.7	1.4
Al Khor Recreation	Retail	-	1.4	-
ASAS : Commercial Units	Retail	-	1.1	-
Alaqaria Commercial Complex	Retail	-	1.3	-
Al Khor Recreation Extension*	Mix Use	516	7.9	-

<sup>\*</sup> Labour Rooms



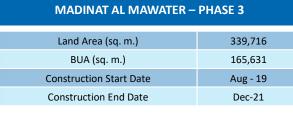
### **INTERNATIONAL PORTFOLIO**

Name of Project	Nature of Project	Office ('000 sq. m.)	Hotel (no. of rooms)
Cavendish	Office	1.0	
North Row	Office	2.2	
Shaza Al Madina	Hotel		469



# PROJECT STATUS (1/2)







MUKAYNIS COMPOUND – SALWA					
Land Area (sq. m.)	1,179,114				
BUA (sq. m.)	735,091				
Construction Start Date	Dec-17				
Construction End Date	Q4-21				



SCHOOLS PACKAGE 1 (PPP) (8 schools)		
Total land area for 8 schools (sq. m.)	228,349	
Total BUA for 8 schools (sq. m.)	106,999	
Construction Start Date	Sep-20	
Construction End Date	Jun-22	



# PROJECT STATUS (2/2)







# **DOMESTIC LAND BANK**

Owned	Area ('000 sq. m.)
Lusail (Golf)	3,476
Baraha 3	523
Dara B-F	130
Al Khor Zone 7	54
Barwa Al Doha	48
Alaqaria Delta Center	38
Lehwaila Beach Club	28
Asas Marina Tower	28
Alaqaria South Gate	28
Al-Kharaej Residential Tower	4
Leased	Area ('000 sq. m.)
Barwa City Phase 3	330
Mawater Phase 4	266
Al-Khor Zone	405
Umm Shahrain Extension	59



# **INTERNATIONAL LAND BANK**

Land*	Area ('000 sq. m.)	Country
Bahrain Bay	12.5	Bahrain
Cyprus Land	54.7	Cyprus
Marrakech*	9.6	Morocco
Fez *	3.1	Morocco
Total	79.9	

<sup>\*</sup>Includes pre-existing structures

